

Gujarat State Institutional Rating Framework (GSIRF) - 2023-24

SHETH R A COLLEGE OF ARTS AND COMMERCE					SUB INDICATOR LEVEL		INDICATOR LEVEL	
PARAMETER WEIGHTAGE	PARAMETER	INDICATOR	SUB-INDICATOR	POINTS AVAILABLE	POINTS SCORED	POINTS AVAILABLE	POINTS SCORED	POINTS AVAILABI
40%	TEACHING, LEARNING & RESOURCES (TLR)	STUDENT STRENGTH (SS)	STUDENT STRENGTH (UG & PG)	20	7.09	20	7.09	
		FACULTY-STUDENT RATIO (FSR)	FACULTY-STUDENT RATIO (FSR)	30	0	30	0	
		FACULTY WITH PHD AND EXPERIENCE (FQE)	FACULTY WITH PHD (FQ)	10	9.61	20	15.19	
			FACULTY EXPERIENCE (FE)	10	5.58	20		100
		FINANCIAL RESOURCES AND THEIR UTILISATION (FRU)	CAPITAL EXPENDITURE (BC)	7.5	0.02		5.47	
			OPERATIONAL EXPENDITURE (BO)	22.5	5.45	30		
15%	RESEARCH AND PROFESSIONAL PRACTICE (RP)	PUBLICATIONS (PU)	PUBLICATIONS (PU)	70	0.00	70	0.00	
		QUALITY OF PUBLICATIONS (QP)	CITATIONS	30	0	30	0	100
25%	GRADUATION OUTCOMES (GO)	PLACEMENT AND HIGHER STUDIES (GPH)	PLACEMENT AND HIGHER STUDIES (GPH)	60	10.28	60	50.28	100
		UNIVERSITY EXAMINATIONS (GUE)	UNIVERSITY EXAMINATIONS(GUE)	40	40	40		100
10%	OUTREACH AND INCLUSIVITY (OI)	REGION DIVERSITY (RD)	STUDENTS FROM OTHER STATES	25	24.65	30	29.43	
			STUDENTS FROM OTHER COUNTRIES	5	4.78			
		WOMEN DIVERSITY (WD)	WOMEN STUDENTS (WS)	15	13		28	
			WOMEN FACULTY (WF)	15 15	15 15	30		100
		ECONOMICALLY AND SOCIALLY CHALLENGED STUDENTS (ESCS)	ECONOMICALLY AND SOCIALLY CHALLENGED STUDENTS (ESCS)	20	-5	20	0	100
		FACILITIES FOR PHYSICALLY CHALLENGED STUDENTS (PCS)	FACILITIES FOR PHYSICALLY CHALLENGED STUDENTS (PCS)	20	14	20	14	
10%	PERCEPTION (PR)		ACADEMIC PEERS AND EMPLOYERS (PR)					

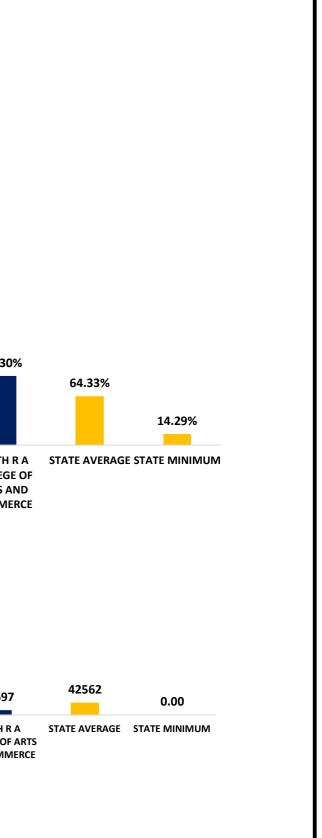
TOTAL SCORE

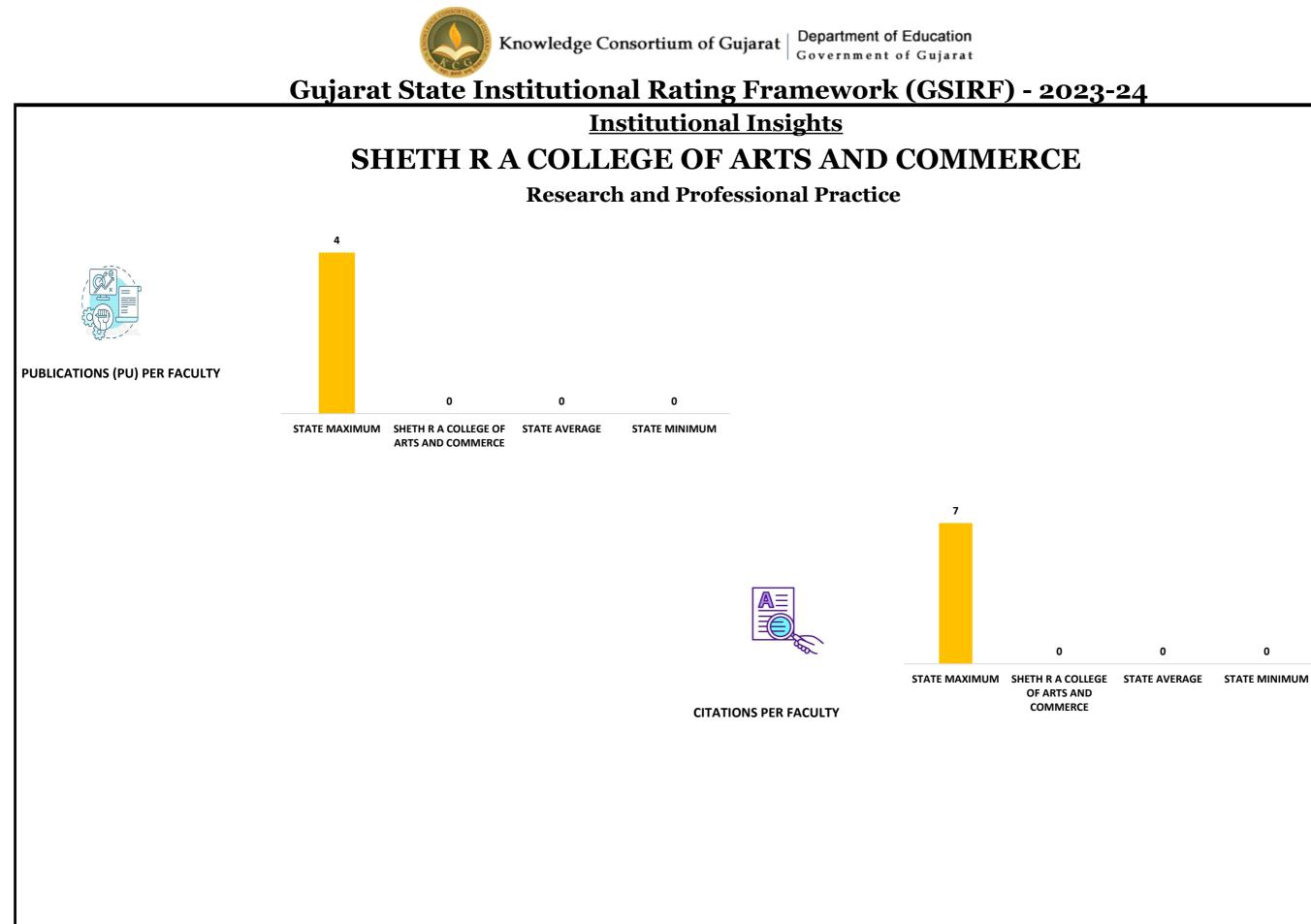


METER LEVEL PARAMETER OVERALL OVERALL STAR RATING CGPA STARS IS POINTS BLE SCORED 2 27.75 0.00 0 1.8 2 3 50.28 71.43 4 100 30.81 90

Knowledge Consortium of Gujarat | Department of Education Government of Gujarat Gujarat State Institutional Rating Framework (GSIRF) - 2023-24 **Institutional Insights** SHETH R A COLLEGE OF ARTS AND COMMERCE **Teaching, Learning & Resources** 5314 2617 1292 35 STATE MAXIMUM STATE AVERAGE STATE MINIMUM SHETH R A COLLEGE OF ARTS STUDENT STRENGTH (UG & PG) AND COMMERCE 100.00% 91.30% 843.41 321.78 118 STATE SHETH R A 11.36 MAXIMUM COLLEGE OF ARTS AND STATE AVERAGE STATE MINIMUM STATE MAXIMUM SHETH R A **FACULTY-STUDENT RATIO (FSR)** FACULTY WITH PHD (FQ) COLLEGE OF ARTS COMMERCE AND COMMERCE 343287 57972 1372 15697 0.00 46 STATE MAXIMUM SHETH R A STATE AVERAGE STATE MINIMUM STATE MAXIMUM SHETH R A COLLEGE OF ARTS **CAPITAL EXPENDITURE PER OPERATIONAL EXPENDITURE PER** COLLEGE OF ARTS AND COMMERCE AND COMMERCE STUDENT (BC) **STUDENT (BO)**









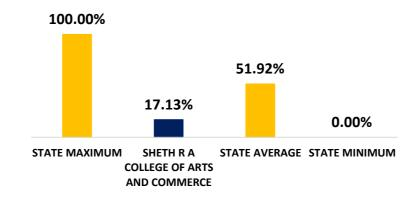
Knowledge Consortium of Gujarat | Department of Education Government of Gujarat

Gujarat State Institutional Rating Framework (GSIRF) - 2023-24

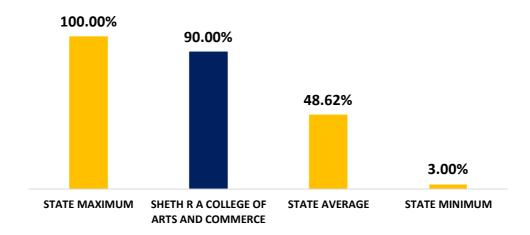
Institutional Insights

SHETH R A COLLEGE OF ARTS AND COMMERCE

Graduation Outcome



PLACEMENT AND HIGHER STUDIES (GPH)



UNIVERSITY EXAMINATIONS (GUE)





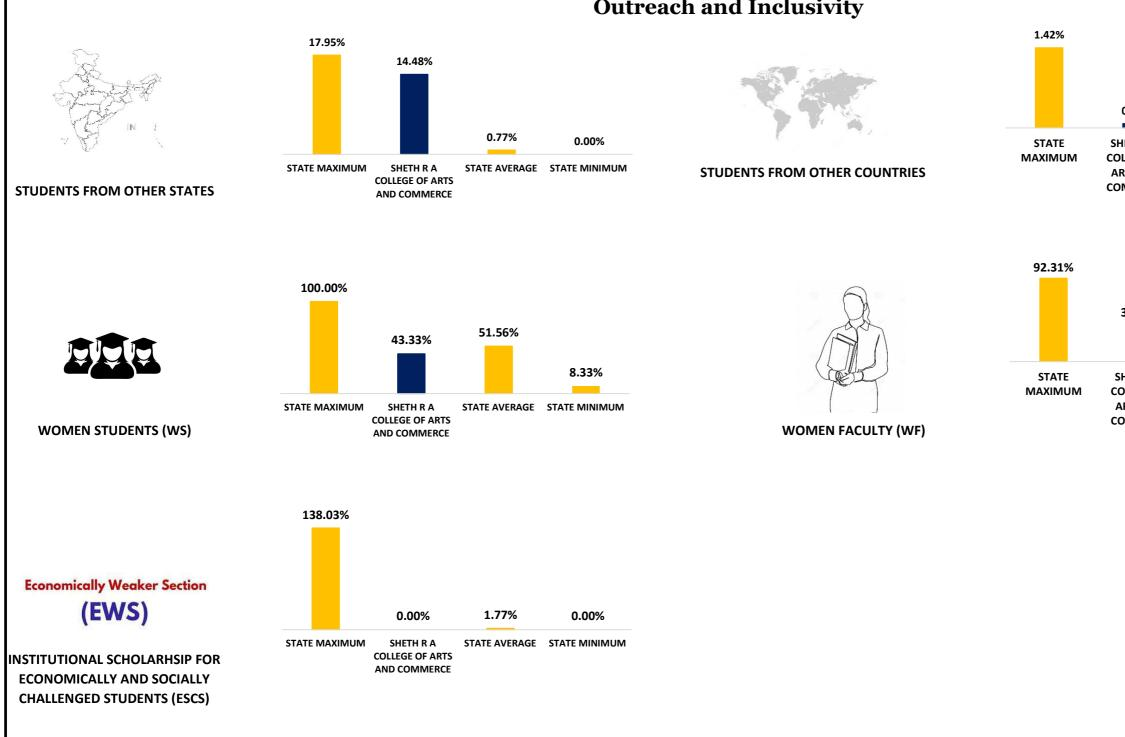
Knowledge Consortium of Gujarat | Department of Education Government of Gujarat

Gujarat State Institutional Rating Framework (GSIRF) - 2023-24

Institutional Insights

SHETH R A COLLEGE OF ARTS AND COMMERCE

Outreach and Inclusivity





0.08% 0.03% 0.00% SHETH R A STATE AVERAGE STATE MINIMUM COLLEGE OF ARTS AND COMMERCE 39.13% 36.29% 0.00% SHETH R A STATE AVERAGE STATE MINIMUM COLLEGE OF ARTS AND COMMERCE

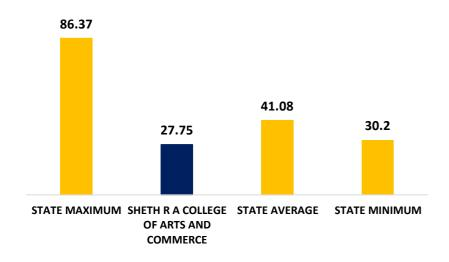
Knowledge Consortium of Gujarat | Department of Education Government of Gujarat

Gujarat State Institutional Rating Framework (GSIRF) - 2023-24

Institutional Insights

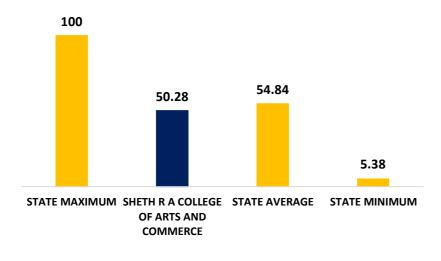
SHETH R A COLLEGE OF ARTS AND COMMERCE

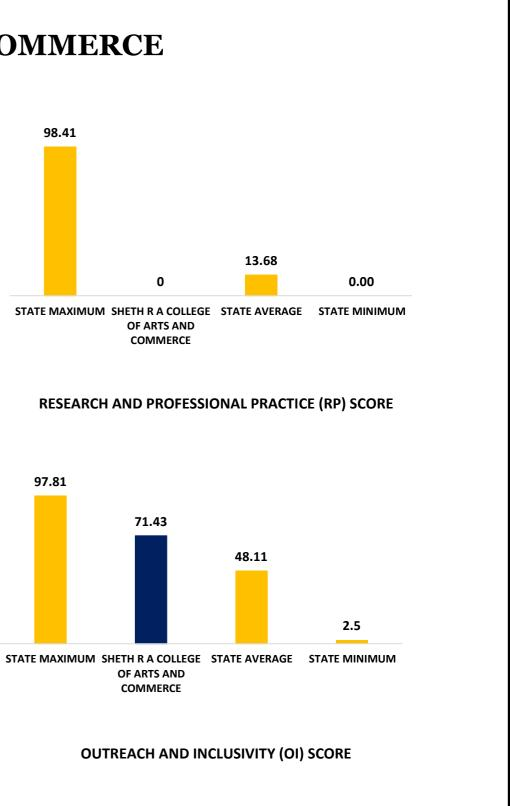
Parameter Overview



TEACHING, LEARNING & RESOURCES (TLR) SCORE







GRADUATION OUTCOMES (GO) SCORE

